Ego-network Approach to Global Politicoeconomic Networks

CityU Data Science Day 2020, August 7

Jonathan Zhu 祝建華







Original Research Plan

Purpose

- Characterizing the network structure and evolution of the Belt-Road Initiative (BRI)
- Evaluating Hong Kong's bridging role in BRI
- Exploring new opportunities for Hong Kong in BRI
- o etc.

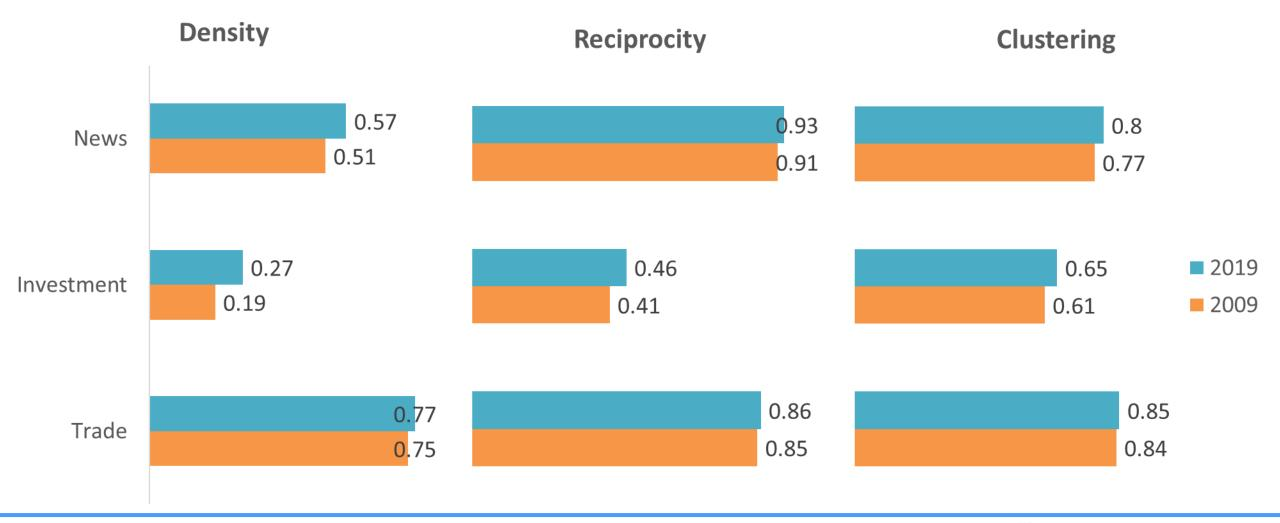
Data:

- Global trade network, 2009-2019
- Global capital network, 2009-2018
- Global news network, 2009-2019

Method:

- Structural characteristics of the global networks
- Behavioral cartelistic of the key actors (e.g., mainland China, Hong Kong, etc.)

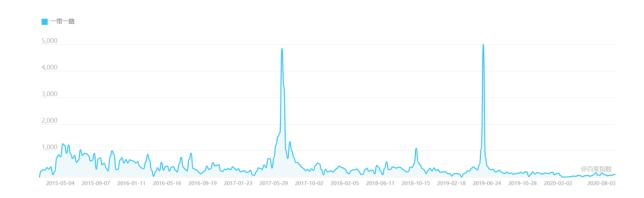
Key Metrics of Global Politico-Economic Networks



Data World vs. Real World

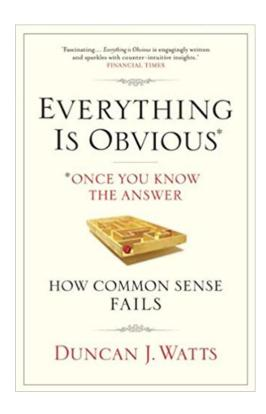
- Data World
 - The networks are well connected
 - The networks continuously grow
 - The networks behave normally
 - Small-world (highly clustering, short path length, etc.)
 - Scale-free (power-law distribution, preferential attachment, etc.)
 - etc.

- Real World
 - Brexit
 - U.S.-Sino trade war
 - BRI in lowkey
 - o etc.




What's the Problem

- Confirmed "known knowns"
- So what?



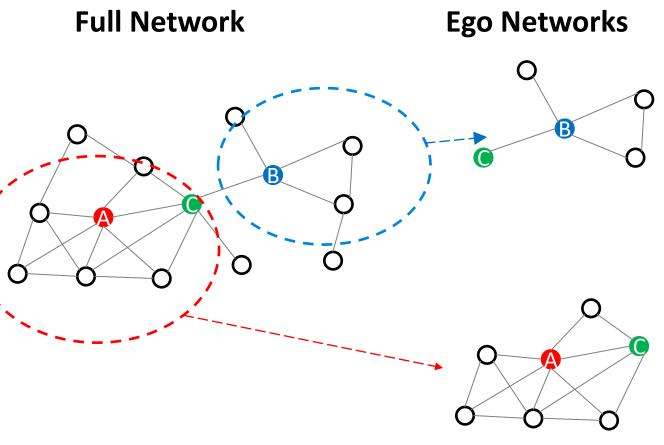
- Can't explain "known unknowns"
- Can't predict "unknown unknowns"



Let's Try the Ego Network Approach

The egocentric (or ego) network of vertex v in graph G is defined as the subgraph of G induced by v (ego) and its neighbors (alters).

 Ego network provides a quite different perspective from the full network on the embedding structure and respective role for each node.

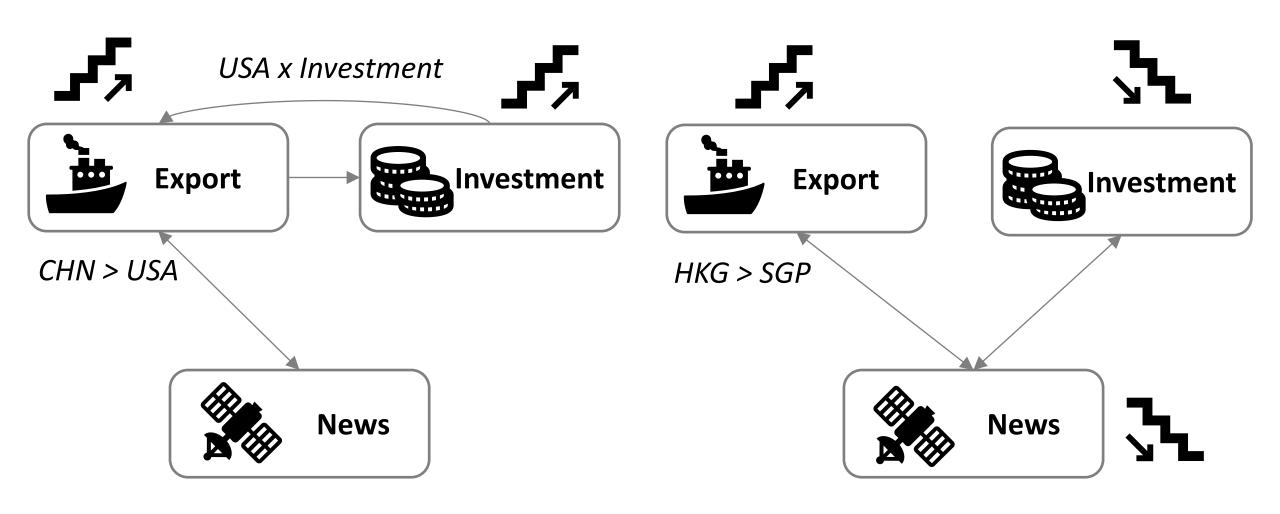


What Are We Cooking

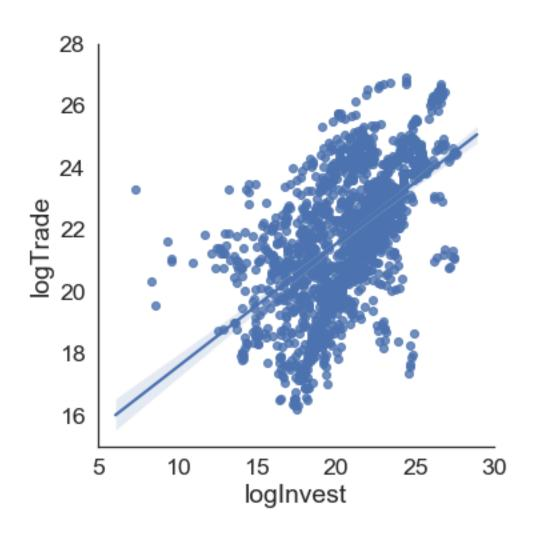
- Focusing on selected ego networks (USA, CHN, HKG, SGP)
- Pairing the ego networks (USA vs. CHN, HKG vs. SGP)
- Integrating flows of goods (G), money (M) and news (E) into one model

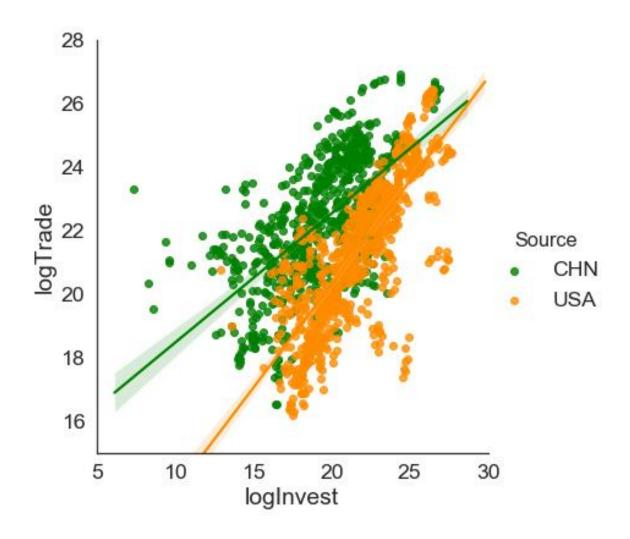
$$\begin{cases} G_{ijt} = \beta_{ij}T_t + \beta_{ij}G_{ijt-1} + \beta_{ijt}M_{ijt-1} + \beta_{ijt}N_{ijt-1} + \sum_{i=1}^k \gamma_i C_{it} + \sum_{i=1}^k \gamma_j C_{jt} + u_{ij} + v_j + e_{ijt} \\ M_{ijt} = \beta_{ij}T_t + \beta_{ij}G_{ijt-1} + \beta_{ijt}M_{ijt-1} + \beta_{ijt}N_{ijt-1} + \sum_{i=1}^k \gamma_i C_{it} + \sum_{i=1}^k \gamma_j C_{jt} + u_{ij} + v_j + e_{ijt} \\ N_{ijt} = \beta_{ij}T_t + \beta_{ij}G_{ijt-1} + \beta_{ijt}M_{ijt-1} + \beta_{ijt}N_{ijt-1} + \sum_{i=1}^k \gamma_i C_{it} + \sum_{i=1}^k \gamma_j C_{jt} + u_{ij} + v_j + e_{ijt} \end{cases}$$

Preliminary Results from the Integrated Model

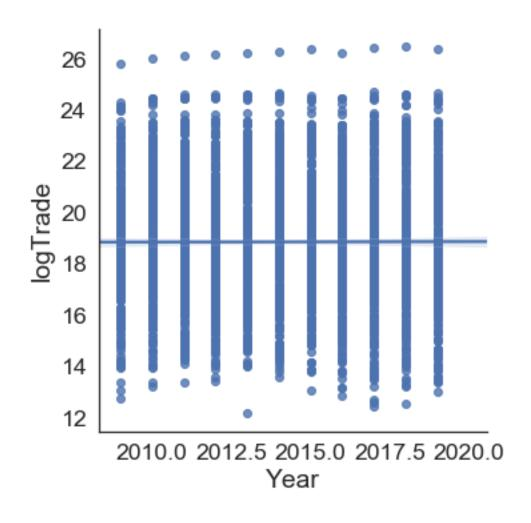


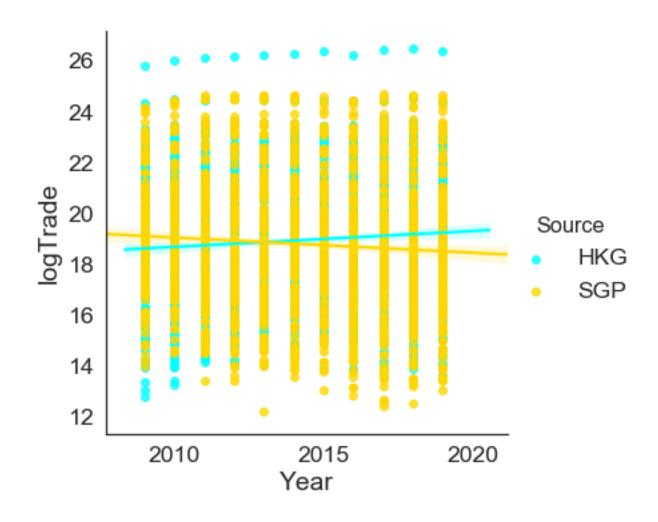
Differential Effects of Investment on Trade





Differential Trend in Trade Growth





Brief Reflections

- Data don't lie; data don't inform automatically.
- Algorithms are wonderful; algorithms need guidance.
- Reserach design matters; design determines what data tell us.

- While full network represents a forest, ego networks describe the leaves of each tree.
- There is much to be done in ego networks. Look forward to interdisciplinary collaboration.

CONTACT INFO

j.zhu@cityu.edu.hk weblab.com.cityu.edu.hk



