INFORMATION NOTE

Financial Position of the Housing Authority from 1997-98 to 2003-04

1. Introduction

1.1 This information note provides information on the financial position of the Housing Authority $(HA)^1$ from 1997-98 to 2003-04 in the following four major aspects:

- (a) consolidated operating account;
- (b) net surplus/deficit after appropriations to the Government;
- (c) closing cash balance and capital expenditure; and
- (d) significance of the Retail and Car-parking (RC) facilities, which are intended to be divested by HA, to HA's overall financial situation.

2. Consolidated operating account

2.1 The consolidated operating account of HA contains information on the operating income, operating expenditure and operating surplus/deficit of HA's three core businesses, namely Rental Housing, Commercial and Home Ownership Assistance.²

¹ Established in April 1973 under the Housing Ordinance, HA is a statutory body responsible for providing public housing and other related services in Hong Kong. Under Section 4(4) of the Ordinance, HA is required to be *"directed to ensuring that the revenue accruing to it from its estates shall be sufficient to meet its recurrent expenditure on its estates."* Although HA is financially autonomous, its budget must be approved by the Chief Executive of the Hong Kong Special Administrative Region.

² The Rental Housing operation covers the allocation, management and maintenance of the domestic rental properties of HA. The Commercial operation refers to the management and operation of HA's non-housing related properties, including retail premises and car parking spaces. The Home Ownership Assistance operation currently focuses on implementing the Home Assistance Loan Scheme. Before the Government's announcement of the Statement on Housing Policy in November 2002, it was mainly responsible for implementing the schemes for selling subsidized flats under HA's Home Ownership Scheme.

Operating income

2.2 As shown in Table 1, after reaching a peak in 2000-01, the overall income of HA fell substantially.

	1997-98	1998-99	1999-2000	2000-01	2001-02	2002-03	2003-04
	HK\$						
	million						
Rental Housing	9,583	9,227	9,391	9,541	8,909	9,748	10,671
(% of total income)	(29%)	(25%)	(25%)	(22%)	(26%)	(47%)	(67%)
Commercial	5,267	5,023	4,912	5,207	5,135	4,772	4,411
(% of total income)	(16%)	(14%)	(13%)	(12%)	(15%)	(23%)	(27%)
Home Ownership Assistance (% of total income)	18,271 (55%)	22,513 (61%)	22,883 (62%)	28,603 (66%)	20,136 (59%)	6,438 (31%)	888 (6%)
Total	33,121 (100%)	36,763 (100%)	37,186 (100%)	43,351 (100%)	34,180 (100%)	20,958 (100%)	15,970 (100%)

Table 1 - Income of the Housing Authority

Sources: (1) Financial statements of the Housing Authority issued between 1997-98 and 2003-04; and (2) Annual reports of the Housing Authority issued between 1997-98 and 2003-04.

2.3 The drop in the overall income was mainly the result of a series of housing policy shift by the Government, involving:

- (a) the moratorium on sale of Home Ownership Scheme (HOS) flats from September 2001 to June 2002;
- (b) the indefinite cessation of the production and sale of HOS flats from 2003 onwards;³
- (c) the suspension of the Tenant Purchase Scheme (TPS);⁴ and
- (d) the suspension of sales of returned and unsold HOS flats until end-2006. 5

2.4 Following the series of housing policy shift was a change in the sources of HA's income. Since 2002-03, the Rental Housing operation has replaced the Home Ownership Assistance operation as the most important source of income for HA.

³ This measure was implemented under the Government's Statement on Housing Policy announced in November 2002.

⁴ Ibid.

⁵ This measure was stated in the Government's Statement on Implementation and Consolidation of Housing Policy in October 2003.

Operating expenditure

2.5 As shown in Table 2, after reaching a peak in 2001-02, HA's overall expenditure dropped significantly. The drop was mainly attributable to the expenditure cut from the Home Ownership Assistance operation amid the Government's shift in housing policies beginning from late 2002.

	1997-98	1998-99	1999-2000	2000-01	2001-02	2002-03	2003-04
	HK\$ million	HK\$ million	HK\$ million	HK\$ million	HK\$ million	HK\$ million	HK\$ million
Rental Housing (% of total expenditure)	11,273 (55%)	11,206 (54%)	10,750 (39%)	11,354 (37%)	11,355 (36%)	10,576 (54%)	10,756 (66%)
Commercial (% of total expenditure)	2,622 (13%)	2,781 (13%)	3,076 (11%)	3,276 (11%)	3,383 (11%)	3,345 (17%)	3,204 (20%)
Home Ownership Assistance (% of total expenditure)	6,669 (32%)	6,640 (32%)	13,747 (50%)	16,319 (53%)	16,910 (53%)	5,646 (29%)	2,290 (14%)
Total	20,564 (100%)	20,627 (100%)	27,573 (100%)	30,949 (100%)	31,648 (100%)	19,567 (100%)	16,250 (100%)

Table 2 - Expenditure of the Housing Authority

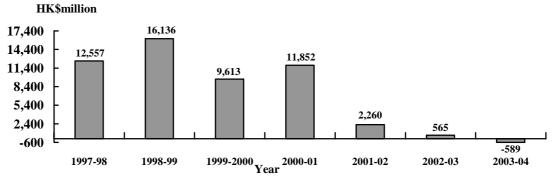
Sources: (1) Financial statements of the Housing Authority issued between 1997-98 and 2003-04; and (2) Annual reports of the Housing Authority issued between 1997-98 and 2003-04.

2.6 The share of HA's total expenditure among the three operations also changed significantly between 1997-98 and 2003-04. Since 2002-03, the Rental Housing operation has replaced the Home Ownership Assistance operation as the largest expenditure component, although the actual expenditure of the former operation has neither risen nor dropped significantly.

Operating surplus/deficit

2.7 Chart 1 shows the consolidated operating surpluses/deficits of HA. For the first time in seven years, HA incurred an operating deficit in 2003-04. The deficit was mainly attributable to the reduction in revenue generation of the Home Ownership Assistance operation.





Sources: (1) Financial statements of the Housing Authority issued between 1997-98 and 2003-04; and

3. Net surplus/deficit of the Housing Authority after appropriations to the Government

3.1 The net surplus/deficit of HA is the balance of the Consolidated Appropriation Account after appropriations to the Government for interest on loan capital and dividends on Commercial operating surplus.⁶ The Consolidated Appropriation Account takes into account not only the net operating results of HA but also the surpluses/deficits of both the Funds Management Account⁷ and the Agency Account⁸. The net surpluses/deficits of HA are presented in Table 3:

⁽²⁾ Annual reports of the Housing Authority issued between 1997-98 and 2003-04.

⁶ Under the financial arrangements in 1988 and 1994 between HA and the Government, HA is required to repay the interest-bearing loan capital (its balance in 2003-04 was HK\$5.1 billion) to the Government in quarterly instalments over a period of 14 years, and share equally with the Government the overall profits arising from the Commercial operation in rental estates and HOS courts.

⁷ The Fund Management Account records the performance of HA's cash and investments. A large part of HA's funds has been managed in-house by the Housing Department on a buy-and-hold-to-maturity basis to meet HA's cash flow requirements under the advice and direction of HA's Finance Committee.

⁸ The Agency Account shows the operating results for agency functions undertaken on behalf of the Government, agency management services for completed HOS courts and TPS estates and for the supervision of Government reimbursable projects. In general, expenditure relating to these services is recoverable from the Government.

	1997-98	1998-99	1999-2000	2000-01	2001-02	2002-03	2003-04
	HK\$ million						
Consolidated Operating Account surplus/(deficit)	12,557	16,136	9,613	11,852	2,260	565	(589)
Funds Management Account surplus	2,258	3,014	1,744	1,204	1,301	1,237	590
Agency Account surplus/(deficit)	(1)	0	0	0	0	17	(33)
Total surplus/(deficit) before appropriations	14,814	19,150	11,357	13,056	3,561	1,819	(32)
Appropriations: Interest on Government's loan capital	(542)	(504)	(466)	(423)	(381)	(335)	(287)
Dividend payable to Government	(1,322)	(1,121)	(918)	(965)	(876)	(714)	(603)
Subtotal	(1,864)	(1,625)	(1,384)	(1,388)	(1,257)	(1,049)	(890)
Netsurplus/(deficit)afterappropriations	12,950	17,525	9,973	11,668	2,304	770	(922)

Table 3 - Net surplus/deficit after appropriations to the Government

Sources: (1) Financial statements of the Housing Authority issued between 1997-98 and 2003-04; and

(2) Annual reports of the Housing Authority issued between 1997-98 and 2003-04.

3.2 In the past three years, the net surplus of HA dropped substantially, and in 2003-04, it turned into a deficit for the first time in seven years. Apart from the appropriations to the Government, the deficit was mainly attributable to the deficit for the Consolidated Operating Account and the drop in the overall returns for the Funds Management Account since $2000-01.^9$

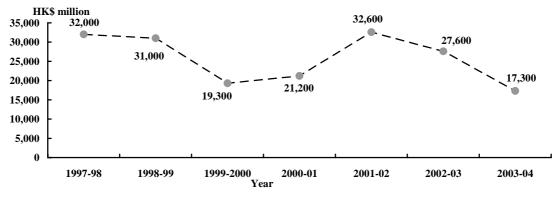
⁹ The overall average returns for the Funds Management Account dropped in the past four years: 7.9% in 2000-01, 4.5% in 2001-02, 3.9% in 2002-03, and 2.8% in 2003-04. See HA's annual reports for 2000-01, 2001-02, 2002-03 and 2003-04.

4. Closing cash balance and capital expenditure

4.1 According to HA, it uses its cash balance to help sustain its expenditure on recurrent operations and capital programmes such as the construction of rental estates, HOS flats and the related commercial facilities, and improvement works.

4.2 Chart 2 shows that HA's closing cash balance fell significantly in the past two years, and hit a record low in 2003-04.

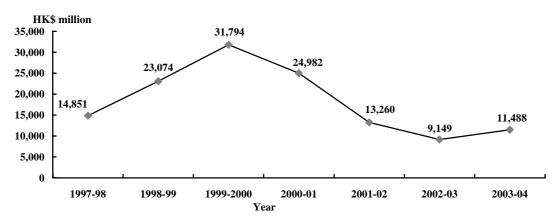
Chart 2 - Closing cash balance of the Housing Authority



Source: Information provided by the Housing Authority.

4.3 On the other hand, Chart 3 shows that the capital expenditure for HA had a mild rebound in 2003-04, although the figures during the past three years remained significantly lower than before.

Chart 3 - Capital expenditure of the Housing Authority



Source: Annual reports of the Housing Authority issued between 1997-98 and 2003-04.

5. Significance of the Retail and Car-parking facilities to the financial position of the Housing Authority

5.1 The RC operation is the mainstay of HA's Commercial operation. HA currently holds about one million sq m of retail facilities and some 100 000 car-parking spaces, amounting to some 11% and 16% of the market respectively. As shown in Table 4, between 2001-02 and 2003-04, the RC operation was the most important source of surplus for HA, although its actual surplus was on the decline.

	Housing Authority	Retail and Car-parking facilities			
	(HK\$ million)	(HK\$ million)	(% of surplus of HA)		
1997-98	12,557	2,396	(19%)		
1998-99	16,136	1,952	(12%)		
1999-2000	9,613	1,662	(17%)		
2000-01	11,852	1,694	(14%)		
2001-02	2,260	1,524	(67%)		
2002-03	565	1,156	(200%)		
2003-04	(589)	889	(250%)		

Table 4 - Overall operating surpluses/(deficits) of the Housing Authority and Retail and Car-parking facilities

Sources: (1) Financial statements of the Housing Authority issued between 1997-98 and 2003-04; and

(2) Annual reports of the Housing Authority issued between 1997-98 and 2003-04.

5.2 With the significant drop in income from the Home Ownership Assistance operation, HA attempted to generate proceeds by divesting the RC operation (gross proceeds estimated at HK\$23 billion) in December 2004, but the listing attempt failed. According to HA, had the RC facilities been divested, proceeds from the divestment could have turned HA's consolidated operating results back to a surplus in 2004-05.

Information notes are compiled for Members and Committees of the Legislative Council. They are not legal or other professional advice and shall not be relied on as such. Information notes are subject to copyright owned by the Legislative Council Commission (the Commission). The Commission permits accurate reproduction of the information notes for non-commercial use in a manner not adversely affecting the Legislative Council, provided that acknowledgement is made stating the Research and Library Services Division of the Legislative Council Secretariat as the source and one copy of the reproduction is sent to the Legislative Council Library.

Prepared by Thomas WONG 31 December 2004 Tel: 2869 9621

References

- 1. A Statement by the Secretary for Housing, Planning and Lands at the Legislative Council on the Implementation and Consolidation of Housing Policy 15 October 2003. (2003) Available at: http://www.housingauthority.gov.hk/b5/aboutus/policy/housing/0,,,00.html. [assessed December 2004]
- 2. A Statement on Housing Policy by the Secretary for Housing, Planning and Lands at the Legislative Council on 13 November 2002. (2002) Available at: http://www.housingauthority.gov.hk/b5/aboutus/policy/housing/0,,,00.html. [assessed December 2004]
- 3. Divestment of Housing Authority's Retail and Car-parking Facilities: Background brief. (2004) LC Paper No. CB(1) 276/04-05(02). Available at http://www.legco.gov.hk. [assessed December 2004]
- 4. *Financial Statements of the Hong Kong Housing Authority for the Year Ended 31 March 2004.* (2004) Audited by the Director of Audit of the Government of the Hong Kong Special Administrative Region.
- 5. Financial Statements of the Hong Kong Housing Authority for the Year Ended 31 March 2003. (2003) Audited by the Director of Audit of the Government of the Hong Kong Special Administrative Region.
- 6. *Financial Statements of the Hong Kong Housing Authority for the Year Ended 31 March 2002.* (2002) Audited by the Director of Audit of the Government of the Hong Kong Special Administrative Region.
- 7. Financial Statements of the Hong Kong Housing Authority for the Year Ended 31 March 2001. (2001) Audited by the Director of Audit of the Government of the Hong Kong Special Administrative Region.
- 8. *Financial Statements of the Hong Kong Housing Authority for the Year Ended 31 March 2000. (2000)* Audited by the Director of Audit of the Government of the Hong Kong Special Administrative Region.
- 9. Financial Statements of the Hong Kong Housing Authority for the Year Ended 31 March 1999. (1999) Audited by the Director of Audit of the Government of the Hong Kong Special Administrative Region.
- 10. Financial Statements of the Hong Kong Housing Authority for the Year Ended 31 March 1998. (1998) Audited by the Director of Audit of the Government of the Hong Kong Special Administrative Region.
- 11. Hong Kong Housing Authority Annual Report 1997/1998.

- 12. Hong Kong Housing Authority Annual Report 1998/1999.
- 13. Hong Kong Housing Authority Annual Report 1999/2000.
- 14. Hong Kong Housing Authority Annual Report 2000/2001.
- 15. Hong Kong Housing Authority Annual Report 2001/2002.
- 16. Hong Kong Housing Authority Annual Report 2002/2003.
- 17. Hong Kong Housing Authority Annual Report 2003/2004.
- 18. Hong Kong Housing Authority Budget for the year ending 31 March 2005. (2004) Available at http://www.housingauthority.gov.hk/hdw/en/aboutus/resources/publications/bud get0405/inde. [assessed December 2004]
- 19. *Hong Kong Housing Authority Corporate Plan 2003/04* (2003). Available at http://www.housingauthority.gov.hk. [assessed December 2004]
- 20. Hong Kong Housing Authority. (2004a) *Housing Authority's Operating Account, Capital and Cash Budgets for the year ending 31 March 2004*. Available at http://www.housingauthority.gov.hk. [assessed December 2004]
- 21. Hong Kong Housing Authority. (2004b) *Housing Authority's Revised Budgets* 2003/04, Proposed Budgets 2004/05 and Financial Forecasts 2005/06 to 2007/08. Available at http://www.housingauthority.gov.hk. [assessed December 2004]
- 22. Housing Ordinance (Chapter 283). Available at http://www.legislation.gov.hk. [assessed December 2004]
- 23. Housing, Planning and Lands Bureau. (2003) *Divestment of Housing Authority's Retail and Car-parking Facilities: Financial Information*. November.
- 24. Review of the Institutional Framework for Public Housing: the Report. (2002)
- 25. Speech by the Secretary for Housing, Planning and Lands on Expenditure on Housing for the Coming Year, 27 March 2003. (2003) Available at http://www.info.gov.hk/gia/general/200303/27/0327184.htm. [assessed December 2004]
- 26. The Link Management Limited. (2004) *The Link Real Estate Investment Trust Global Offering*.